SOUTHEAST COMMUNITY COLLEGE AREA

FINANCIAL STATEMENTS

JUNE 30, 2015 AND 2014



SOUTHEAST COMMUNITY COLLEGE AREA TABLE OF CONTENTS

	Page
INDEPENDENT AUDITORS' REPORT	1 - 3
MANAGEMENT'S DISCUSSION AND ANALYSIS	4 - 9
FINANCIAL STATEMENTS Statements of Net Position Statements of Revenues, Expenses, and Changes in Net Position Statements of Cash Flows - Direct Method	10 - 11 12 - 13 14 - 15
NOTES TO FINANCIAL STATEMENTS	16-27
ACCOMPANYING INFORMATION Schedules of General Fund Revenues - Budgetary Basis Schedules of General Fund Expenditures Schedule of Expenditures of Federal Awards Notes to Schedule of Expenditures of Federal Awards SFA Programs - Audit Information	28 29 - 30 31 - 32 33 34
REPORTS REQUIRED BY GOVERNMENT AUDITING STANDARDS AND OMB CIRCULAR A-133 Report on Internal Control Over Financial Reporting and on Compliance and Other Matters Based on an Audit of Financial Statements Performed in Accordance with	
Government Auditing Standards Independent Auditors' Report on Compliance with Require- ments That Could Have a Direct and Material Effect on Each Major Program and on Internal Control Over	35 - 36
Compliance in Accordance with OMB Circular A-133	37 - 38
SCHEDULE OF FINDINGS AND QUESTIONED COSTS	39 - 40
SUMMARY SCHEDULE OF PRIOR AUDIT FINDINGS	41

,



INDEPENDENT AUDITORS' REPORT

To the Board of Governors Southeast Community College Area Lincoln, Nebraska

Report on the Financial Statements

We have audited the accompanying statements of net position of Southeast Community College Area as of June 30, 2015 and 2014, and the related statements of revenues, expenses, and changes in net position and cash flows for the years then ended which collectively comprise the College's basic financial statements as listed in the table of contents.

Management's Responsibility for the Financial Statements

Management is responsible for the preparation and fair presentation of these financial statements in accordance with accounting principles generally accepted in the United States of America; this includes the design, implementation, and maintenance of internal control relevant to the preparation and fair presentation of financial statements that are free from material misstatement, whether due to fraud or error.

Auditors' Responsibility

Our responsibility is to express an opinion on these financial statements based on our audits. We did not audit the financial statements of the Southeast Community College Foundation, which represent 14 percent, 14 percent, and 2 percent, respectively, of the assets, net position, and revenues of the Southeast Community College Area. Those statements were audited by other auditors whose report has been furnished to us, and our opinion, insofar as it relates to the amounts included for the Southeast Community College Foundation, is based solely on the report of the other auditors. We conducted our audits in accordance with auditing standards generally accepted in the United States of America and the standards applicable to financial audits contained in *Government Auditing Standards*, issued by the Comptroller General of the United States. Those standards require that we plan and perform the audit to obtain reasonable assurance about whether the financial statements are free of material misstatement.

An audit involves performing procedures to obtain audit evidence about the amounts and disclosures in the financial statements. The procedures selected depend on the auditor's judgment, including the assessment of the risks of material misstatement of the financial statements, whether due to fraud or error. In making those risk assessments, the auditor considers internal control relevant to the entity's preparation and fair presentation of the financial statements in order to design audit procedures that are appropriate in the circumstances, but not for the purpose of expressing an opinion on the effectiveness of the entity's internal control. Accordingly, we express no such opinion. An audit also includes evaluating the appropriateness of accounting policies used and the reasonableness of significant accounting estimates made by management, as well as evaluating the overall presentation of the financial statements. We believe that the audit evidence we have obtained is sufficient and appropriate to provide a basis for our audit opinion.

Opinion

In our opinion, based on our audit and the report of other auditors, the financial statements referred to above present fairly the financial position of Southeast Community College Area, as of June 30, 2015 and 2014, and the results of its operations and cash flows for the years then ended, in accordance with accounting principles generally accepted in the United States of America.

Other Matters

Accounting principles generally accepted in the United States of America require that the management's discussion and analysis on pages 4 through 9 be presented to supplement the basic financial statements. Such information, although not a part of the basic financial statements, is required by the Governmental Accounting Standards Board, who considers it to be an essential part of financial reporting for placing the basic financial statements in an appropriate operational, economic, or historical context. We have applied certain limited procedures to the required supplementary information in accordance with auditing standards generally accepted in the United States of America, which consisted of inquiries of management about the methods of preparing the information and comparing the information for consistency with management's responses to our inquiries, the basic financial statements, and other knowledge we obtained during our audit of the basic financial statements. We do not express an opinion or provide any assurance on the information provide any assurance.

Our audit was conducted for the purpose of forming an opinion on the financial statements that collectively comprise Southeast Community College Area's financial statements as a whole. The schedules of general fund revenues - budgetary basis, schedules of general fund expenditures - budgetary basis, and schedule of expenditures of federal awards, as required by U.S. Office of Management and Budget Circular A-133, "Audits of States, Local Governments, and Non-Profit Organizations", are presented for purposes of additional analysis and are not a required part of the financial statements. The schedules of general fund revenues - budgetary basis, schedules of general fund expenditures budgetary basis, and schedule of expenditures of federal awards are the responsibility of management and were derived from and relate directly to the underlying accounting and other records used to prepare the financial statements. The information has been subjected to the auditing procedures applied in the audit of the financial statements and certain additional procedures, including comparing and reconciling such information directly to the underlying accounting and other records used to prepare the financial statements or to the financial statements themselves, and other additional procedures in accordance with auditing standards generally accepted in the United States of America. In our opinion, the information is fairly stated in all material respects in relation to the financial statements as a whole.

Report Issued in Accordance with Government Auditing Standards

In accordance with Government Auditing Standards, we have also issued our report dated November 13, 2015, on our consideration of the College's internal control over financial reporting and on our tests of its compliance with certain provisions of laws, regulations, contracts, and grant agreements and other matters. The purpose of that report is to describe the scope of our testing of internal

control over financial reporting and compliance and the results of that testing, and not to provide an opinion on internal control over financial reporting or on compliance. That report is an integral part of an audit performed in accordance with *Government Auditing Standards* and should be considered in assessing the results of our audit.

Dana Flole+Company, LLP

Lincoln, Nebraska November 13, 2015

This section of Southeast Community College Area's annual financial report presents our discussion and analysis of the College's financial performance during the fiscal year ended June 30, 2015. Please read it in conjunction with the College's financial statements, which follow this section.

USING THIS ANNUAL REPORT

This report consists of three basic financial statements. The statement of net position; the statement of revenues, expenses, and changes in net position; and the statement of cash flows provide information on the College as a whole and present a long-term view of the College's finances.

THE STATEMENT OF NET POSITION AND THE STATEMENT OF REVENUES, EXPENSES, AND CHANGES IN NET POSITION

One of the most important questions asked about the College's finances is, "Is Southeast Community College Area as a whole better off as a result of the year's activities?" The statement of net position and the statement of revenues, expenses, and changes in net position report information on the College as a whole and on its activities in a way that helps answer this question. When revenues and other support exceed expenses, the result is an increase in net position. When the reverse occurs, the result is a decrease in net position. The relationship between revenues and expenses may be thought of as the College's operating results.

These statements include all assets and liabilities using the accrual basis of accounting, which is similar to the accounting used by most private-sector companies. All of the current year's revenues and expenses are taken into account regardless of when cash is received or paid.

These two statements report the College's net position and changes in them. You can think of the College's net position (the difference between assets and liabilities) as one way to measure the College's financial health, or financial position. Over time, increases or decreases in the College's net position are one indicator of whether its financial health is improving or deteriorating. You will need to consider other nonfinancial factors, however, such as enrollment trends, placement results, program quality, condition of buildings, campus safety, and other factors to assess the overall health of the institution.

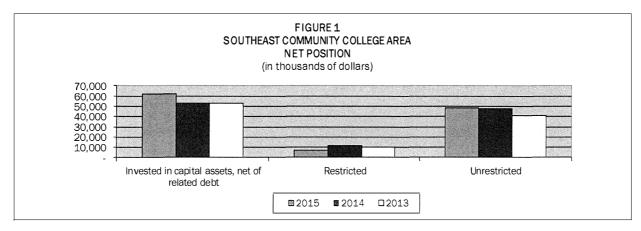


TABLE 1 NET POSITION (in thousands of dollars)

	2015	2014	2013
Current assets	53,238	62,261	45,038
Noncurrent assets	11,183	982	9,703
Capital assets	61,742	53,190	52,919
Total assets	126,163	116,433	107,660
Current liabilities	8,652	3,761	3,806
Net Position			
Invested in capital assets, net of related debt	61,741	53,190	52,919
Restricted	6,994	11,626	9,906
Unrestricted	48,776	47,496	41,074
Total net position	117,511	112,312	103,899

Net position of the College increased by 8.6 % (\$5,199 thousands) for the fiscal year ended June 30, 2015. The increase in net position is due to the following factors:

An increase in net assets invested in capital assets due to the construction of The Career Academy.

The third year of the capital improvement fund levy of one cent (\$.01) per \$100 valuation.

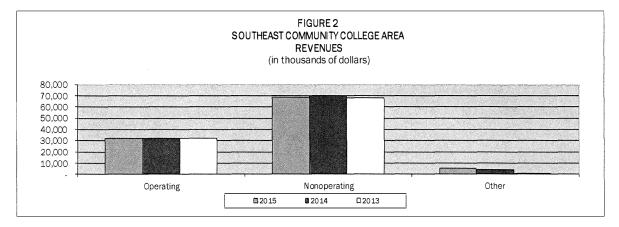
TABLE 2 STATEMENT OF REVENUES, EXPENSES, AND CHANGES IN NET POSITION (in thousands of dollars)

	2015	2014	2013
Operating revenue			
Student tuition and fees	20,713	19,028	19,434
Grants and contracts	17	1	-
Sales educational departments	1,238	1,352	1,279
Auxiliary enterprises	9,679	10,998	10,978
Other	279	973	187
Total operating revenue	31,926	32,352	31,878

TABLE 2 STATEMENT OF REVENUES, EXPENSES, AND CHANGES IN NET POSITION (Continued) (in thousands of dollars)

	2015	2014	2013
Operating expenses			
Personal services	64,431	62,631	62,417
Operating expenses	28,146	29,235	28,864
Travel	833	895	884
Capital assets not capitalized	3,286	1,339	634
Depreciation	4,084	3,754	3,611
Total operating expenses	100,780	97,854	96,410
Net operating loss	(68,854)	(65,502)	(64,532)
Nonoperating revenue			
State aid	26,553	25,627	24,841
Property taxes	24,290	26,003	24,819
Grants and contracts	17,389	18,184	18,388
Investment income	99	89	98
Net nonoperating revenue	68,331	69,903	68,146
Other revenue			
Capital appropriations	5,545	3,812	923
Capital grants	-	7	3
Gain on disposal of assets	177	193	129
Net other revenue	5,722	4,012	1,055
Increase in net assets	5,199	8,413	4,669
Net Position			
Net position, beginning of year	112,312	103,899	99,230
Net position, end of year	117,511	112,312	103,899

REVENUES

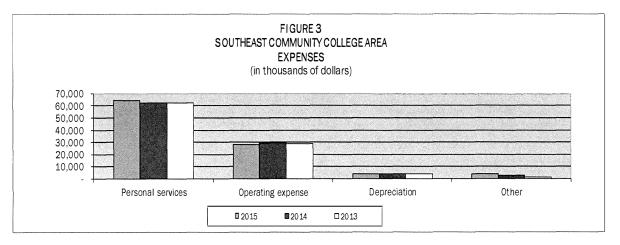


Comments regarding revenues are as follows:

Operating revenues remained consistent between fiscal 2015 and 2014. There was a slight decrease in enrollment however this was partially offset by an increase in tuition rates.

Valuations increased by 9.2%. The General Fund levy decreased \$.69 cents and the CIF levy remained at 1.0 cents per \$100 valuation. There continues to be no ADA/Hazardous Waste levy. Total property tax levy for fiscal 14-15 was 5.98 cents compared to the fiscal 13-14 levy of 6.67 cents or a 10.3% decrease.

EXPENSES



Comments about expenses are as follows:

Personal services continue to be the primary expenditure category and are 78% of General Fund expenditures.

Total expenditures increased by 3.0% primarily due to maintenance and repair projects.

THE STATEMENTS OF CASH FLOWS

Another way to assess the financial health of the College is to look at the statements of cash flows. The purpose of the statements of cash flows is to provide relevant information about cash receipts and cash payments made by the College during a fiscal year. The statement also helps users to assess the College's:

Ability to generate future net cash flows Ability to meet its obligations as they come due Needs for external financing

TABLE 3 CASH FLOWS (in thousands of dollars)

	2015	2014	2013
Cash provided (used) by:			
Operating activities	(63,008)	(61,428)	(61,238)
Noncapital financing activities	69,490	68,817	67,776
Capital and related financing activities	(7,665)	(754)	(8,315)
Investing activities	21	15	(5,013)
Net increase (decrease) in cash and cash			
equivalents	(1,162)	6,650	(6,790)
Cash and cash equivalents, beginning of year	30,505	23,855	30,645
Cash and cash equivalents, end of year	29,343	30,505	23,855

Comments about cash flow are as follows:

Cash used by operating activities consists of:

Major revenue sources of tuition and fees, auxiliary enterprises income, and sales of educational services.

Major expenditures of personal services, operating expenses, and scholarship allowances.

The three major components of cash provided by noncapital financing activities are:

State aid Property taxes for the General Fund and ADA/Hazardous Waste Fund Nonexchange grants

Cash used for capital and related financing activities increased during the year ended June 30, 2015 primarily to the construction of The Career Academy.

CAPITAL ASSET AND DEBT ADMINISTRATION

Capital Assets

At June 30, 2015, the College had \$61,741 thousands invested in capital assets, net of accumulated depreciation of \$58,687 thousands. Depreciation charges for the fiscal years ended June 30, 2015 and 2014, totaled \$4,084 and \$3,754 thousands, respectively. Details of capital assets for the fiscal years ended June 30 are as follows:

TABLE 4 CAPITAL ASSETS (net of depreciation, in thousands of dollars)

	2015	2014	2013
Land	1,674	1,674	1,674
Land improvements	1,930	2,044	2,157
Buildings	51,714	43,653	43,536
Equipment	6,423	5,819	5,552
	61,741	53,190	52,919

<u>Debt</u>

The College does not have any outstanding debt at June 30, 2015 and 2014.

ECONOMIC FACTORS THAT WILL AFFECT THE FUTURE

The amount of state aid available for the six community colleges increased by 4.00% for the fiscal year ending June 30, 2015 and the College's share of state for the 6-30-16 fiscal year will increase by 2.7%. Valuations increased by 8.8% for 6-30-16. The Career Academy is a dual credit facility established through a partnership between SCC and Lincoln Public Schools. TCA had the grand opening and began dual credit classes in August 2015.

Increased the general fund property tax levy to 5.94 cents per \$100 valuation and the CIF property tax levy to 1.58 cents.

Tuition and fee rates were increased by 5.3% for the fiscal year beginning July 1, 2015.

FINANCIAL CONTACT

The College's financial statements are designed to present users with a general overview of the College's finances and to demonstrate the College's accountability. If you have questions about the report or need additional financial information, contact the College's Vice-President for Administrative Services, Amy L. Jorgens, 301 South 68th Street Place, Lincoln, Nebraska 68510-2449, 402-323-3414, ajorgens@southeast.edu.

SOUTHEAST COMMUNITY COLLEGE AREA STATEMENTS OF NET POSITION JUNE 30, 2015 AND 2014

	201	15 201		2014	
	College	Foundation	College	Foundation	
ASSETS					
Current Assets					
Cash and cash equivalents	29,342,858	155,561	30,504,906	75,230	
Short-term investments	1,740,246	1,613,926	11,927,548	1,169,596	
Property taxes receivable	10,961,958	-	11,117,639	-	
Accounts receivable (net)	7,175,341	54,785	4,900,357	59,029	
Interest receivable	205,678	42,409	140,431	43,517	
Inventories	2,432,813	-	2,430,243	-	
Prepaid expense	1,379,718		1,240,316		
Total current assets	53,238,612	1,866,681	62,261,440	1,347,372	
Noncurrent Assets					
Deposits with vendors	42,097	-	42,097	-	
Pledges receivable	-	37,800	-	48,800	
Endowment investments	-	17,288,066	-	17,306,735	
Long-term investments	10,971,188	-	769,371	-	
Prepaid expenses	169,998	-	169,998	-	
Capital assets, net	61,741,511	758,562	53,189,597	758,562	
Total noncurrent assets	72,924,794	18,084,428	54,171,063	18,114,097	
TOTAL ASSETS	126,163,406	19,951,109	116,432,503	19,461,469	
LIABILITIES					
Current Liabilities					
Accounts payable	6,130,997	16,995	2,092,260	13,495	
Accrued salaries	2,097,040	-	1,755,396	-	
Deferred revenue	265,341	16,402	76,177	16,752	
Deposits	158,329	_	197,061		
Total current liabilities	8,651,707	33,397	4,120,894	30,247	
TOTAL LIABILITIES	8,651,707	33,397	4,120,894	30,247	

SOUTHEAST COMMUNITY COLLEGE AREA STATEMENTS OF NET POSITION JUNE 30, 2015 AND 2014

	2015		201	L4
	College	Foundation	College	Foundation
NET POSITION				
Invested in capital assets, net of				
related debt	61,741,511	758,562	53,189,597	758,562
Restricted for:				
Nonexpendable				
Scholarships and fellowships	-	7,233,745	-	7,003,967
Expendable				
Scholarships and fellowships	-	10,336,416	-	10,030,362
Loans	-	-	8,695	-
ADA/Hazardous Waste	21,767	-	58,808	-
Capital projects	6,972,744	-	11,558,572	-
Unrestricted	48,775,677	1,588,989	47,495,937	1,638,331
TOTAL NET POSITION	117,511,699	19,917,712	112,311,609	19,431,222

See accompanying notes to financial statements.

.

SOUTHEAST COMMUNITY COLLEGE AREA STATEMENTS OF REVENUES, EXPENSES, AND CHANGES IN NET POSITION YEARS ENDED JUNE 30, 2015 AND 2014

	201	2015		.4
	College	Foundation	College	Foundation
OPERATING REVENUES				
Student tuition and fees	20,713,373	-	19,027,773	-
Nongovernmental grants and				
contracts	16,972	-	1,169	-
Sales and services of educational				
departments	1,237,745	-	1,351,966	-
Auxiliary enterprises	9,678,729	-	10,997,992	-
Other operating income	278,787	189,090	973,369	194,036
Total operating revenues	31,925,606	189,090	32,352,269	194,036
OPERATING EXPENSES				
Personal services	64,431,603	114,947	62,631,845	203,272
Operating expenses	28,145,564	2,077,508	29,234,812	1,350,433
Travel	832,827	-	894,801	-
Capital assets not capitalized	3,285,671	-	1,338,732	-
Depreciation	4,083,520		3,753,894	
Total operating expenses	100,779,185	2,192,455	97,854,084	1,553,705
OPERATING LOSS	(68,853,579)	(2,003,365)	(65,501,815)	(1,359,669)
NONOPERATING REVENUES				
Governmental appropriations	00 550 0 47		05 007 400	
State aid	26,553,247	-	25,627,426	-
Property taxes	24,290,448	-	26,002,422	-
Governmental grants and contracts Federal	16,202,023		17,021,845	
State	1,186,354	-	1,094,533	-
Nongovernmental grants and	1,100,004	-	1,094,000	-
contracts	478	_	67,662	-
Gifts	-	1,906,863		3,071,413
Investment income	98,664	582,992	88,281	1,927,151
Net nonoperating revenues	68,331,214	2,489,855	69,902,169	4,998,564
		2,100,000		1,000,004
INCOME BEFORE OTHER REVENUES,				
EXPENSES, GAINS, OR LOSSES	(522,365)	486,490	4,400,354	3,638,895
	(022,000)		.,,	

SOUTHEAST COMMUNITY COLLEGE AREA STATEMENTS OF REVENUES, EXPENSES, AND CHANGES IN NET POSITION YEARS ENDED JUNE 30, 2015 AND 2014

	2015		201	_4
	College	. Foundation	College	Foundation
OTHER REVENUES, EXPENSES, GAINS, OR LOSSES				
Capital appropriations	5,545,653	-	3,812,373	-
Capital grant and gifts	-	• –	6,600	-
Gain on disposal of capital assets	176,802		193,049	
Total other revenues, expenses, gains, or losses	5,722,455		4,012,022	
INCREASE IN NET POSITION	5,200,090	486,490	8,412,376	3,638,895
NET POSITION, beginning of year	112,311,609	19,431,222	103,899,233	15,792,327
NET POSITION, end of year	117,511,699	19,917,712	112,311,609	19,431,222

See accompanying notes to financial statements.

SOUTHEAST COMMUNITY COLLEGE AREA STATEMENTS OF CASH FLOWS - DIRECT METHOD YEARS ENDED JUNE 30, 2015 AND 2014

	2015	2014
CASH FLOWS FROM OPERATING ACTIVITIES	00 700 400	07 005 500
Tuition and fees	26,738,460	27,065,508
Grants and contracts	167	1,169
Payments for personal services	(64,633,374)	
Payments for operating expenses	(36,404,292)	
Payments for scholarship allowances Sales and services of educational departments	(8,412,977) 1,237,784	(9,049,653) 1,351,966
Auxiliary enterprises charges	9,787,309	12,008,247
Other receipts (payments)	9,787,309 8,678,557	973,369
	8,018,331	
Net cash used in operating activities	(63,008,366)	(61,428,200)
CASH FLOWS FROM NONCAPITAL FINANCING		
ACTIVITIES		
State aid appropriations	26,553,247	25,627,426
Property taxes - General Fund and ADA/Hazardous		
Waste	25,195,307	25,493,141
Gifts and grants for other than capital purposes	17,741,950	17,696,476
Student loans receipts	21,435,806	25,152,294
Student loans disbursements	(21,435,806)	(25,152,294)
Net cash provided by noncapital financing		
activities	69,490,504	68,817,043
CASH FLOWS FROM CAPITAL FINANCING		
ACTIVITIES		
Property taxes - Capital Improvement Fund	4,796,475	3,088,849
Capital grants and gifts	-	6,600
Proceeds from sale of capital assets	199,199	206,734
Purchases of capital assets	(12,660,831)	(4,055,712)
Net cash used in capital financing activities	(7,665,157)	(753,529)
CASH FLOWS FROM INVESTING ACTIVITIES	11 000 057	1,704,837
Proceeds from sales and maturities of investments	11,928,857 33,417	18,996
Interest on investments Purchase of investments	(11,941,303)	(1,709,158)
	(11,341,303)	(1,103,100)
Net cash provided by investing activities	20,971	14,675

SOUTHEAST COMMUNITY COLLEGE AREA STATEMENTS OF CASH FLOWS - DIRECT METHOD YEARS ENDED JUNE 30, 2015 AND 2014

NET INCREASE (DECREASE) IN CASH AND	2015	2014
CASH EQUIVALENTS	(1,162,048)	6,649,989
CASH AND CASH EQUIVALENTS, beginning of year	30,504,906	23,854,917
CASH AND CASH EQUIVALENTS, end of year	29,342,858	30,504,906
Reconciliation of Net Operating Revenues (Expenses) to Net Cash Used in Operating Activities		
Operating loss	(68,853,579)	(65,501,815)
Adjustments to reconcile net loss to net cash used in operating activities: Depreciation expenses Changes in assets and liabilities:	4,083,520	3,753,894
Accounts receivable (net)	(2,437,985)	(10,461)
Inventories	(2,570)	(16,911)
Prepaid expense	(139,401)	4,601
Accounts payable	4,038,737	241,282
Accrued salaries	341,644	92,412
Deposits	(38,732)	8,798
Net cash used in operating activities	(63,008,366)	(61,428,200)
NONCASH TRANSACTIONS Equipment Capital lease	-	-

See accompanying notes to financial statements.

.

NOTE 1. ORGANIZATION AND SUMMARY OF SIGNIFICANT ACCOUNTING POLICIES

Southeast Community College Area was established July 1, 1973, by legislative action. The Area encompasses the 15 counties of southeast Nebraska. An eleven-member Board of Governors is the College's governing body and establishes the policies and procedures by which the College is governed.

Reporting Entity

The concept underlying the definition of the financial reporting entity is that elected officials are accountable to their constituents for their actions. As required by accounting principles generally accepted in the United States of America, the financial reporting entity includes both the primary government and all of its component units as defined by Governmental Accounting Standards Board (GASB) Statement No. 14, *The Financial Reporting Entity*. An organization other than a primary government serves as a nucleus for a reporting entity when it issues separate financial statements. Southeast Community College Area is not a component unit of another primary government reporting entity.

The Southeast Community College Education Foundation (Foundation) is a legally separate, tax-exempt component unit of Southeast Community College Area. The Foundation acts primarily as a fundraising organization to provide support to the College. The Foundation is governed by a ten-member Board. No members of the Board are members of the College or the College Board. Although the College does not control the timing or amounts of receipts from the Foundation, the majority of the resources, or income thereon, which the Foundation holds and invests, is restricted to the activities of the College by the donors. Because these restricted resources held by the Foundation can only be used by, or for the benefit of, the College, the Foundation is considered a component unit of the College and is discretely presented in the College's financial statements.

Complete financial statements for the Foundation can be obtained from the Administrative Office at 301 South 68th Street Place, Lincoln, Nebraska, 68510.

Basis of Accounting

The financial statements are reported using the economic resources measurement focus and the accrual basis of accounting. Revenues are recorded when earned and expenses are recorded when a liability is incurred, regardless of the timing of related cash flows. All significant intrafund transactions have been eliminated. Grants and similar items are recognized as revenue as soon as all eligibility requirements imposed by the provider have been met.

In accordance with GASB Statement No. 20, Accounting and Financial Reporting for Proprietary Funds and Other Governmental Entities That Use Proprietary Fund Accounting, the College does not apply Financial Accounting Standards Board (FASB) pronouncements issued after November 30, 1989, for proprietary activities, unless the GASB amends its pronouncements to specifically adopt FASB pronouncements issued after that date.

NOTE 1. ORGANIZATION AND SUMMARY OF SIGNIFICANT ACCOUNTING POLICIES (Continued)

Basis of Accounting (Continued)

The Foundation is a private nonprofit organization that reports under FASB standards, including FASB ASC 958-205, *Financial Reporting for Not-for-Profit Organizations*. As such, certain revenue recognition criteria and presentation features are different from GASB revenue recognition criteria and presentation features. No modifications have been made to the Foundation's financial information in the College's financial reporting entity for these differences.

Basis of Presentation

The accompanying financial statements are presented in accordance with accounting principles generally accepted in the United States of America as proscribed by GASB. Pursuant to the provisions of GASB Statement No. 34, *Basic Financial Statements - Management's Discussion and Analysis - State and Local Governments, as amended by GASB Statement No. 35, Basic Financial Statements - and Management's Discussion and Analysis - for Public Colleges and Universities,* the full scope of the College's activities is considered to be a single business-type activity (BTA) and, accordingly, is reported within a single column in the basic financial statements

Budgets

Budgets are prepared on the same basis of accounting except that capital assets acquired are recorded as expenses and depreciation is not recorded.

Cash and Cash Equivalents

Cash equivalents include highly liquid temporary investments with original maturities of three months or less, readily convertible to known amounts of cash.

Investments

Investments are reported at fair value.

Receivables

Receivables consist of tuition and fees charges to students and charges for auxiliary enterprises' sales and services. Receivables also include amounts due from the federal government, state, and local governments, and private sources in connection with reimbursement of allowable expenditures made pursuant to contracts and grants, and pledges that are verifiable, measurable, and expected to be collected and available for expenditures for which the resource provider's conditions have been satisfied. Receivables are recorded net of estimated uncollectible amounts.

NOTE 1. ORGANIZATION AND SUMMARY OF SIGNIFICANT ACCOUNTING POLICIES (Continued)

Inventories

Inventories are valued at the lower-of-cost or market value as determined by the first-in, first-out (FIFO) method with the exception of parts inventories, which are stated at replacement value.

Capital Assets

Capital assets are stated at cost at date of acquisition or fair value at date of donation in the case of gifts. The College capitalizes assets that have a value or cost in excess of \$2,500 at the date of acquisition and an expected useful life of one or more years. Library books are expensed.

Depreciation is computed using the straight-line method over the estimated useful lives of the assets. The following estimated useful lives are used to compute depreciation:

Buildings	40 years
Building improvements 2	20 years
Building content replacements	10 years
Office furniture	10 years
Instructional equipment	7 years
Office equipment	3 years
Vehicles	3 years

Restricted Assets

Restricted assets represent assets whose use is restricted by external parties or by law through constitutional provisions or enabling legislation.

Compensated Absences

Vacation and personal leave meet the criteria in GASB Statement No. 16 and are included in accrued compensated absences. The criteria for accruing compensated absences are met when employee's rights to receive compensation are attributable to services already rendered and it is probable that the employer will compensate the employee through paid time off or some other means, such as cash at termination or retirement.

Noncurrent Liabilities

Noncurrent liabilities include bonds payable.

NOTE 1. ORGANIZATION AND SUMMARY OF SIGNIFICANT ACCOUNTING POLICIES (Continued)

Net Position

The College's net position is classified as follows:

Invested in Capital Assets, Net of Related Debt

This represents the College's total investment in capital assets, net of outstanding debt obligations related to those capital assets.

Restricted Net Position - Nonexpendable

Nonexpendable restricted net position includes endowments and similar type assets whose use is limited by donors or other outside sources and, as a condition of the gift, the principal is to be maintained in perpetuity.

Restricted Net Position - Expendable

Expendable restricted net position includes resources in which the College is legally or contractually obligated to spend the resources in accordance with restrictions imposed by external parties.

Unrestricted Net Position

Unrestricted net position includes resources derived from student tuition and fees, state aid, property taxes, sales and services, unrestricted gifts, and interest income.

Restricted and unrestricted resources are tracked using a fund accounting system and are spent in accordance with established fund authorities. Fund authorities provide rules for the fund activity and are separately established for restricted and unrestricted activities. When both restricted and unrestricted funds are available for expenditure, the decision for funding is transactional based within the departmental management system in place at the College.

Scholarship Allowances

Student tuition and fees revenues and certain other revenues from College charges are reported net of scholarship allowances in the accompanying statement of revenues, expenses, and changes in net position. The scholarship allowance is the difference between the actual charge for goods and services provided by the College and the amount that is paid by students or by third parties on the students' behalf. Student financial assistance grants, such as Pell grants, and other federal, state, or nongovernmental programs, are recorded as either operating or nonoperating revenues in the accompanying statement of revenues, expenses, and changes in net position. To the extent that revenues from these programs are used to satisfy tuition, fees, and other charges, the College has recorded them as scholarship allowances.

NOTE 1. ORGANIZATION AND SUMMARY OF SIGNIFICANT ACCOUNTING POLICIES (Continued)

Revenue and Expense Recognition

The College presents its revenues and expenses as operating or nonoperating based on recognition definitions from GASB Statement No. 9, Reporting Cash Flows of Proprietary and Nonexpendable Trust Funds and Governmental Entities That Use Proprietary Fund Accounting. Operating activities are those activities that are necessary and essential to the mission of the College. Operating revenues include all charges to customers, grants received for student financial assistance, and interest earned on loans. Grants received for student financial assistance are considered operating revenues because they provide resources for student charges and such programs are necessary and essential to the mission of the College. Revenues from nonexchange transactions and state appropriations that represent subsidies or gifts to the College, as well as investment income, are considered nonoperating since these are either investing, capital, or noncapital financing activities. Operating expenses are all expense transactions incurred other than those related to investing, capital, or noncapital financing activities. Revenues received for capital financing activities, as well as related expenses, are considered neither operating nor nonoperating activities and are presented after nonoperating activities on the accompanying statement of revenues, expenses, and changes in net position.

Encumbrance Accounting

The College uses an encumbrance system for tracking outstanding purchase orders and other commitments for materials or services not received during the fiscal year. Encumbrances do not constitute expenses or liabilities and are not reflected in these financial statements.

Restricted/Unrestricted Resource Priority

If both restricted and unrestricted resources are available to finance a program, restricted resources are used first unless the restricted resources require unrestricted resources to be used first.

Use of Estimates

The preparation of financial statements in accordance with accounting principles generally accepted in the United States of America requires management to make estimates and assumptions that affect the reported amounts of assets and liabilities and disclosure of contingent assets and liabilities at the date of the financial statements and the reported amounts of revenues and expenses during the reporting period. Actual results could differ from those estimates.

NOTE 2. CASH AND INVESTMENTS

The College can invest, after proper consideration of the requirements for the availability of money, funds of the College in securities the nature of which individuals of prudence, discretion, and intelligence acquire or retain in dealing with the property of another.

NOTE 2. CASH AND INVESTMENTS (Continued)

Interest Rate Risk

The College does not have a formal investment policy that limits investment maturities as a means of managing its exposure to fair value losses arising from increasing interest risk rates.

Credit Risk

In accordance with the College's investment policy, funds may be invested, within certain limits, in FDIC-insured banks, U.S. Treasury and federal agencies, and certificates of deposit issued by FDIC-insured banks.

Custodial Credit Risk - Deposits

As of June 30, 2015 and 2014, the College's bank balance of \$45,219,651 and \$44,220,239, respectively, was exposed to custodial credit risk as follows:

	2015	2014
Insured Uninsured and collateralized	2,717,542 41,713,830	2,644,058 41,527,462
Uninsured and uncollateralized	788,279	48,719
	45,219,651	44,220,239

Custodial Credit Risk - Investments

For an investment, custodial credit risk is the risk that, in the event of a failure of the counter party, the College will not be able to recover the value of its investments or collateral securities that are in the possession of an outside party. The College has no custodial credit risk in its investment portfolio.

Concentration of Credit Risk

The College had no investment in any one issuer greater than five percent of its overall investments.

Investments at June 30, 2015 and 2014, are summarized as follows:

Investment Type	2015 Fair Value	2014 Fair Value
POAA note receivable Certificates of deposit	163,000 12,548,434	163,000 12,533,919
	12,711,434	12,696,919

NOTE 3. PROPERTY TAX RECEIVABLE

Property taxes levied for the fiscal year ending June 30, 2015, were due December 31, 2014, and became delinquent in April to September of 2015. Property tax revenues based on the assessed valuation and the levy set are recognized in the current fiscal year even though part of the property tax revenue is not delinquent or collected until the following fiscal year.

Property taxes are recognized net of the county collection fee of 1%. The assessed valuation and levies in cents per \$100 of assessed valuation for the fiscal years ended June 30, 2015 and 2014, were as follows:

	2015	2014
Assessed valuation	49,280,233,138	45,131,797,703
Levy in cents per \$100 of assessed		
valuation		
General Fund	4.98	5.67
Capital Improvement Fund	1.00	1.00
	5.98	6.67
	And the second sec	

The amount of property tax receivable at June 30 was as follows:

	2015	2014
General Fund	9,142,797	10,047,656
Capital Improvement Fund	1,819,161	1,069,983
Total	10,961,958	11,117,639

The following amounts, which are included in the property tax receivable amount, were held as cash by county treasurers at June 30:

General Fund	279,276	307,014
Capital Improvement Fund	56,062	53,784
Total	335,338	360,798

2015

2014

NOTE 4. ACCOUNTS RECEIVABLE

Accounts receivable at June 30 were as follows:

	2015	2014
Federal nonexchange grants	1,602,689	1,736,568
Tuition and fees	6,440,355	6,070,484
Other	2,232,297	293,305
	10,275,341	8,100,357
Allowance for uncollectible accounts	(3,100,000)	(3,200,000)
Total accounts receivable, net	7,175,341	4,900,357

NOTE 5. INVENTORIES

Inventories at June 30 were as follows:

	2015	2014
Books and supplies	2,195,882	2,222,902
Parts	133,445	130,262
Livestock and grain	103,486	77,079
	2,432,813	2,430,243

NOTE 6. CAPITAL ASSETS

Capital asset activity for the fiscal year ended June 30, 2015, was as follows:

	June 30, 2014	Additions	Deletions	June 30, 2015
Capital assets not being	2014	Additions	Deletions	2015
depreciated				
Land	1,674,000	-	-	1,674,000
Construction in progress	775,354	-	775,354	
Total	2,449,354		775,354	1,674,000
Capital assets being depreciated				
Land improvements	3,526,895	-	-	3,526,895
Buildings	75,793,331	10,852,193	-	86,645,524
Leasehold improvements	29,651	-	-	29,651
Equipment	26,653,838	2,583,991	685,743	28,552,086
Total	106,003,715	13,436,184	685,743	118,754,156
Less accumulated depreciation				
Land improvements	1,483,392	113,156	-	1,596,548
Buildings	32,922,184	2,015,402	-	34,937,586
Leasehold improvements	22,609	741	-	23,350
Equipment	20,835,287	1,954,222	660,348	22,129,161
Total	55,263,472	4,083,521	660,348	58,686,645
		0.050.000	000 740	
Capital assets, net	53,189,597	9,352,663	800,749	61,741,511

NOTE 6. CAPITAL ASSETS (Continued)

Capital asset activity for the fiscal year ended June 30, 2014, was as follows:

	June 30, 2013	Additions	Deletions	June 30, 2014
Capital assets not being depreciated				
Land	1,674,000	-	-	1,674,000
Construction in progress	34,377	775,354	34,377	775,354
Total	1,708,377	775,354	34,377	2,449,354
	June 30,			June 30,
	2013	Additions	Deletions	2014
Capital assets being depreciated				
Land improvements	3,526,895	-	-	3,526,895
Buildings	74,549,536	1,243,795	-	75,793,331
Leasehold improvements	29,651	-	-	29,651
Equipment	25,790,978	2,070,941	1,208,081	26,653,838
	103,897,060	3,314,736	1,208,081	106,003,715
Less accumulated depreciation				
Land improvements	1,370,236	113,156	-	1,483,392
Buildings	31,055,755	1,866,429	-	32,922,184
Leasehold improvements	21,868	741	-	22,609
Equipment	20,238,615	1,773,569	1,176,897	20,835,287
Total	52,686,474	3,753,895	1,176,897	55,263,472
				/
Capital assets, net	52,918,963	336,195	65,561	53,189,597

NOTE 7. ACCRUED SALARIES

Accrued salaries for the fiscal years ended June 30, 2015 and 2014, were composed of the following:

	2015	2014
Accrued salaries	742,345	662,221
Accrued compensated absences	1,354,695	1,093,175
	2,097,040	1,755,396

NOTE 8. SCHOLARSHIP ALLOWANCES

Scholarship allowances consist of the following:

- 1. Tuition waivers, institutional
- 2. Tuition waivers, statutory (reserves and war orphan)
- 3. Grant funds (PELL, SEOG, NSG) credited to student accounts to offset tuition, fees, room and board, and bookstore charges
- 4. Residence hall rental waiver for residence hall assistants

Scholarship allowances for fiscal years ended June 30 were as follows:

	2015	2014
Tuition and fees	5,157,784	6,912,212
Room and board	610,822	708,757
Bookstore	1,370,462	357,283
	7,139,068	7,978,252

NOTE 9. EXPENSES BY FUNCTIONAL CATEGORY

Expenses for the financial statements are presented by natural classification (personnel services, operating expense, travel, and expensed capital assets). Both NACUBO and GASB have suggested that for historical purposes expenses also be presented by functional classifications.

Expenses by functional classification for the fiscal years ended June 30 are as follows:

	2015	2014
Education and general		
Instruction	47,970,556	45,683,537
Academic support	7,213,697	6,870,170
Student services	4,855,138	3,768,531
Institutional support	12,761,262	12,530,489
Physical plant	6,792,588	7,183,313
Depreciation	4,083,520	3,753,894
Student financial aid	8,880,266	8,526,786
Auxiliary enterprises	8,222,158	9,537,365
	100,779,185	97,854,085

NOTE 10. RETIREMENT PLAN

The College provides pension benefits for its employees through a defined contribution plan. In a defined contribution plan, benefits depend solely on amounts contributed to the plan, plus investment earnings. Effective January 1, 2009, all employees may participate on a voluntary basis in the retirement plan. All permanent employees who are working a minimum of three-fourths full time are required to participate when they reach the age of 30. For employees working a minimum of three-fourths time, the College matches employee contributions from 2.0% to 8.0% of the employee's gross annual salary. The College does not match any contributions for employees working less than three-fourths time. The participants are 100% vested upon contributing to the plan.

The College's total payroll, covered payroll, contributions, and contributions as a percentage of covered payrolls for the years ended June 30 were as follows:

	2015	2014
Total payroll	50,766,966	49,253,112
Covered payroll for employees eligible for College match	41,345,380	40,587,485
Employer contributions	2,993,656	2,947,148
Employer contributions as a percentage of covered payroll	7.24%	7.26%

NOTE 11. COMMITMENTS

As of June 30, 2015, the College had \$3,402,187 in commitments on construction contracts. As of June 30, 2014, the College had \$4,045,720 in commitments on construction contracts.

NOTE 12. RELATED PARTIES

The College is the beneficiary of a Foundation which provides support for the College by way of scholarships and other direct resources. The College contracts to provide the Foundation with limited services and office space without charge in exchange for the support the College receives. Scholarships and other direct resources provided by the Foundation are remitted to the College. Amounts for the fiscal years ended June 30, 2015 and 2014, totaled \$1,838,953 and \$1,240,003, respectively.

NOTE 13. BUDGET PROCESS

Prior to August 1, the College's management and Board of Governors prepared a proposed operating budget on the cash basis for the General, Restricted, and Plant Funds for the fiscal year commencing July 1. The budget includes proposed expenditures and the means of financing them.

NOTE 13. BUDGET PROCESS (Continued)

Public hearings are conducted at a public meeting to obtain taxpayer comments. After the public hearings, the budget is legally adopted by the Board of Governors through passage of a resolution at the September Board meeting.

Total expenditures may not legally exceed total appropriations and appropriations lapse at year-end.

NOTE 14. RISK MANAGEMENT

The College is exposed to various risks of loss from torts; theft of, damage to, and destruction of assets; business interruption; employee injuries and illnesses; natural disasters; and employee health and accident benefits. Commercial insurance coverage is purchased for employee group health and accident benefits. Settled claims have not exceeded this commercial coverage in any of the three preceding years.

The College has joined with five of the other Nebraska community colleges to form the Nebraska Community College Insurance Trust, a public entity risk pool currently operating as a common risk management and insurance program for its members. The College pays an annual contribution to the Trust for its pooled self-insurance coverage of property, liability, workers' compensation, and associated excess coverages. The Trust self-insures to various levels for all categories of covered risk and purchases excess coverage for claims in excess of the self-insured limits. If the Loss Fund is exhausted, the Colleges may be assessed for additional costs. The insurance year ended June 30, 2015, was the Trust's twenty-first year of operations. In May 2015, the Board of Directors of the Trust declared a dividend of \$300,000 to be used to offset total contributions for the 2016 insurance year. The College anticipates no future liabilities for additional incurred losses for all previous years.

NOTE 15. SUBSEQUENT EVENTS

In preparing the financial statements, the College has evaluated events and transactions for potential recognition or disclosure through November 13, 2015, the date the financial statements were available to be issued.

ACCOMPANYING INFORMATION

. ,

SOUTHEAST COMMUNITY COLLEGE AREA SCHEDULES OF GENERAL FUND REVENUES BUDGETARY BASIS YEARS ENDED JUNE 30, 2015 AND 2014

	2015	2014
State aid	26,553,247	25,627,426
Property taxes	24,290,448	26,002,422
Tuition	20,898,473	21,471,484
Other income	899,276	661,116
(Add) to/use cash reserves	(210,731)	(5,363,948)
	72,430,713	68,398,500

The revenues in this schedule are presented on the same basis as the College's General Fund budget and are not on a GASB basis of accounting. In particular, tuition is not reduced for scholarship allowances from grants and some other funds.

PROPERTY VALUATION AND PROPERTY TAX REVENUE

The property valuation for Southeast Community College Area as reported by County Assessor in late August 2014 for use in property tax revenue for June 30, 2015, was \$49,280,233,138. The General Fund property tax rate for June 30, 2015, is 4.98 cents per \$100 of valuation.

The property valuation for Southeast Community College Area as reported by County Assessor in late August 2015 for use in property tax revenue for June 30, 2016, was \$53,607,947,512 The General Fund property tax rate for June 30, 2016, is 5.94 cents per \$100 of valuation.

SOUTHEAST COMMUNITY COLLEGE AREA SCHEDULES OF GENERAL FUND EXPENDITURES YEARS ENDED JUNE 30, 2015 AND 2014

PROGRAM CLASSIFICATION STRUCTURE

PROGRAM CLASSIFICATION STRUCTURE	0015	0014
INSTRUCTION	2015	2014
Personal services	36,023,476	35,516,724
Operating expenses	2,077,869	2,170,974
Travel	209,640	230,780
Equipment	1,089,443	1,294,498
	39,400,428	39,212,976
ACADEMIC SUPPORT Personal services	5,787,183	5,552,517
Operating expenses	666,530	5,552,517 664,754
Travel	38,921	52,134
Equipment	350,642	221,351
	6,843,276	6,490,756
STUDENT SERVICE		0 0 7 0 7 5 4
Personal services	2,652,095	2,673,751
Operating expenses	496,386	414,146
Travel	51,479 62,410	35,861 33,728
Equipment	62,419 3,262,379	3,157,486
INSTITUTIONAL ADMINISTRATION		
Personal services	8,037,047	7,722,416
Operating expenses	3,973,898	4,498,282
Travel	97,122	115,456
Equipment	658,110	628,987
	12,766,177	12,965,141
PHYSICAL PLANT OPERATIONS Personal services	4,121,346	3,855,075
Operating expenses	3,569,224	2,455,998
Travel	1,913	161
Equipment	2,361,316	149,256
	10,053,799	6,460,490
		<u> </u>
STUDENT FINANCIAL SUPPORT		
Operating expenses	104,654	111,651

SOUTHEAST COMMUNITY COLLEGE AREA SCHEDULES OF GENERAL FUND EXPENDITURES YEARS ENDED JUNE 30, 2015 AND 2014

	2015	2014
GRAND TOTAL FOR COLLEGE		
Personal services	56,621,147	55,320,483
Operating expenses	10,888,561	10,315,805
Travel	399,075	434,392
Equipment	4,521,930	2,327,820
	72,430,713	68,398,500

The expenditures in this schedule are presented on the same basis as the College's General Fund budget and are not on a GASB basis of accounting. In particular, equipment is shown as an expense.

SOUTHEAST COMMUNITY COLLEGE AREA SCHEDULE OF EXPENDITURES OF FEDERAL AWARDS YEAR ENDED JUNE 30, 2015

Federal Grantor/Pass-Through Grantor Program Title	Pass-Through Identification Number	Federal CFDA Number	Federal Expendi- tures
U.S. Department of Education			
PELL Grant Program Federal Direct Loan Federal Work-Study Program Federal Supplemental Education Opportunity		84.063 84.268 84.033	12,479,022 21,435,806 257,696
Grant Program TRIO Support Services TRIO Upward Bound CCAMPIS		84.007 84.042A 84.047A 84.335A	334,894 289,503 220,012 73,971 35,090,904
Pass-Through Programs From:			
Nebraska Department of Education			
Adult Basic Education Vocational Education Title I Grants	94-5000-000 94-5000-000 94-5000-000	84.002A 84.048 84.010	381,697 766,183 117,916 1,265,796
Coordinating Commission Post Secondary Education			
Access College Early College Access Challenge Grant		84.378 84.378	6,000 32,082
Total U.S. Department of Education			36,394,782
U.S. Department of Education and U.S. Department of Labor			
ABE WIA Incentive Grant TAACCCT Grants		17.259 17.282	22,493 1,056,725
Total U.S. Department of Education and U.S. Department of Labor			1,079,218

SOUTHEAST COMMUNITY COLLEGE AREA SCHEDULE OF EXPENDITURES OF FEDERAL AWARDS YEAR ENDED JUNE 30, 2015

Federal Grantor/Pass-Through Grantor Program Title	Pass-Through Identification Number	Federal CFDA Number	Federal Expendi- tures
U.S. Department of Health and Human Services			
Pass-Through Programs From:			
Nebraska Department of Health and Human Services			
Refugee and Entrant Assistance - ESL		93.576	49,746
National Science Foundation			
Secure IT Cybersecurity		47.046	82,973
Small Business Administration			
Nebraska Business Development Center		59.037	69,072
U.S. Department of State			
IREX Global Undergrad		00.000	51
TOTAL EXPENDITURES OF FEDERAL AWARDS			37,675,842

See accompanying notes to schedule.

SOUTHEAST COMMUNITY COLLEGE AREA NOTES TO SCHEDULE OF EXPENDITURES OF FEDERAL AWARDS YEAR ENDED JUNE 30, 2015

NOTE 1. BASIS OF PRESENTATION

The accompanying Schedule of Expenditures of Federal Awards includes the federal grant activity of Southeast Community College Area and is presented on the accrual basis of accounting. The information in this schedule is presented is accordance with the requirements of OMB Circular A-133, "Audits of States, Local Governments, and Non-Profit Organizations." Therefore, some amounts presented in this schedule may differ from amounts presented in, or used in the preparation of, the financial statements.

NOTE 2. SUBRECIPIENTS

Southeast Community College Area provided no federal awards to subrecipients.

SOUTHEAST COMMUNITY COLLEGE AREA SFA PROGRAMS - AUDIT INFORMATION

Permit No. 39595

LEAD AUDITOR: Kerry A. Gustafsson Dana F. Cole & Company, LLP 1248 O Street, Suite 500 Lincoln, Nebraska 68508

TELEPHONE NO: 402-479-9300

The audit was performed between September 16, 2015, and September 21, 2015, at the institution's facilities as follows:

Location	Description of Facility	Dates Visited
Lincoln, Nebraska	Administrative and Student Financial Aid offices	September 16, 2015 to September 21, 2015
Beatrice, Nebraska	Administrative and Student Financial Aid offices	September 16, 2015 to September 21, 2015
Milford, Nebraska	Administrative and Student Financial Aid offices	September 16, 2015 to September 21, 2015

Institution's Accrediting Organization:

The Higher Learning Commission

The institution does not utilize a SFA Consultant/Servicer.

Records for the accounting and administration of the SFA programs are located at the Business and Student Financial Assistance offices in the Administration Building at each campus location.



REPORT ON INTERNAL CONTROL OVER FINANCIAL REPORTING AND ON COMPLIANCE AND OTHER MATTERS BASED ON AN AUDIT OF FINANCIAL STATEMENTS PERFORMED IN ACCORDANCE WITH GOVERNMENT AUDITING STANDARDS

To the Board of Governors Southeast Community College Area Lincoln, Nebraska

We have audited, in accordance with auditing standards generally accepted in the United States of America and the standards applicable to financial audits contained in *Governmental Auditing Standards*, issued by the Comptroller General of the United States, the financial statements of Southeast Community College Area, as of and for the year ended June 30, 2015, and the related notes to the financial statements, which collectively comprise Southeast Community College Area's basic financial statements, and have issued our report thereon dated November 13, 2015.

Internal Control Over Financial Reporting

In planning and performing our audit of the financial statements, we considered Southeast Community College Area's internal control over financial reporting (internal control) to determine the audit procedures that are appropriate in the circumstances for the purpose of expressing our opinions on the financial statements, but not for the purpose of expressing an opinion on the effectiveness of Southeast Community College Area's internal control. Accordingly, we do not express an opinion on the effectiveness of the Southeast Community College Area's internal control.

A *deficiency in internal control* exists when the design or operation of a control does not allow management or employees, in the normal course of performing their assigned functions, to prevent, or detect and correct, misstatements on a timely basis. A *material weakness* is a deficiency, or a combination of deficiencies, in internal control such that there is a reasonable possibility that a material misstatement of the entity's financial statements will not be prevented, or detected and corrected on a timely basis. A *significant deficiency* is a deficiency, or a combination of deficiencies, in internal control that is less severe than a material weakness, yet important enough to merit attention by those charged with governance.

Our consideration of internal control was for the limited purpose described in the first paragraph of this section and was not designed to identify all deficiencies in internal control that might be material weaknesses or significant deficiencies. Given these limitations during our audit, we did not identify any deficiencies in internal control that we consider to be material weaknesses. However, material weaknesses may exist that have not been identified.

Compliance and Other Matters

Management's Responsibility for Compliance

Compliance with certain provisions and laws, regulations, contracts, and grant agreements related to Southeast Community College Area is the responsibility of the College's management.

Auditors' Responsibility

As part of obtaining reasonable assurance about whether Southeast Community College Area's financial statements are free of material misstatement, we performed tests of its compliance with certain provisions of laws, regulations, contracts, and grant agreements, noncompliance with which could have a direct and material effect on the determination of financial statement amounts. However, providing an opinion on compliance with those provisions was not an objective of our audit, and accordingly, we do not express such an opinion. The results of our tests disclosed one instance of noncompliance or other matters that is required to be reported under *Government Auditing Standards*, as described in the accompanying schedule of findings and responses as item 2015-001.

Southeast Community College Area's Response to Findings

Southeast Community College Area's response to the findings identified in our audit is described in the accompanying schedule of findings and responses. Southeast Community College Area's response was not subjected to the auditing procedures applied in the audit of the financial statements, and accordingly, we express no opinion on it.

Purpose of this Report

The purpose of this report is solely to describe the scope of our testing of internal control and compliance and the results of that testing, and not to provide an opinion on the effectiveness of Southeast Community College Area's internal control or on compliance. This report is an integral part of an audit performed in accordance with *Government Auditing Standards* in considering Southeast Community College Area's internal control and compliance. Accordingly, this communication is not suitable for any other purpose.

Dana flole+ Company, LLP

Lincoln, Nebraska November 13, 2015



INDEPENDENT AUDITORS' REPORT ON COMPLIANCE WITH REQUIREMENTS THAT COULD HAVE A DIRECT AND MATERIAL EFFECT ON EACH MAJOR PROGRAM AND ON INTERNAL CONTROL OVER COMPLIANCE IN ACCORDANCE WITH OMB CIRCULAR A-133

To the Board of Governors Southeast Community College Area Lincoln, Nebraska

Report on Compliance for Each Major Program

We have audited Southeast Community College Area's compliance with the types of compliance requirements described in the U.S. Office of Management and Budget (OMB) Circular A-133 Compliance Supplement that could have a direct and material effect on each of the College's major federal programs for the year ended June 30, 2015. Southeast Community College Area's major federal programs are identified in the summary of auditors' results section of the accompanying schedule of findings and questioned costs.

Management's Responsibility

Management is responsible for compliance with the requirements of laws, regulations, contracts, and grant agreements applicable to its federal programs.

Auditors' Responsibility

Our responsibility is to express an opinion on compliance for each of Southeast Community College Area's major federal programs based on our audit of the types of compliance requirements referred to above. We conducted our audit of compliance in accordance with auditing standards generally accepted in the United States of America; the standards applicable to financial audits contained in *Government Auditing Standards*, issued by the Comptroller General of the United States; and OMB Circular A-133, "Audits of States, Local Governments, and Non-Profit Organizations." Those standards and OMB Circular A-133 require that we plan and perform the audit to obtain reasonable assurance about whether noncompliance with the types of compliance requirements referred to above that could have a direct and material effect on a major federal program occurred. An audit includes examining, on a test basis, evidence about the Southeast Community College Area's compliance with those requirements and performing such other procedures as we considered necessary in the circumstances.

We believe that our audit provides a reasonable basis for our opinion on compliance with each major program. However, our audit does not provide a legal determination on the Southeast Community College Area's compliance.

Opinion on Each Major Program

In our opinion, Southeast Community College Area complied, in all material respects, with the compliance requirements referred to above that could have a direct and material effect on each of its major federal programs for the year ended June 30, 2015.

Report on Internal Control Over Compliance

Management of Southeast Community College Area is responsible for establishing and maintaining effective internal control over compliance with requirements of laws, regulations, contracts, and grants applicable to federal programs. In planning and performing our audit, we considered South-east Community College Area's internal control over compliance with requirements that could have a direct and material effect on a major federal program in order to determine our auditing procedures for the purpose of expressing our opinion on internal control over compliance in accordance with OMB Circular A-133, but not for the purpose of expressing an opinion on the effectiveness of internal control over compliance. Accordingly, we do not express an opinion on the effectiveness of Southeast Community College Area's internal control over compliance.

A deficiency in internal control over compliance exists when the design or operation of a control over compliance does not allow management or employees, in the normal course of performing their assigned functions, to prevent, or detect and correct, noncompliance with a type of compliance requirement of a federal program on a timely basis. A material weakness in internal control over compliance is a deficiency, or combination of deficiencies, in internal control over compliance, such that there is a reasonable possibility that material noncompliance with a type of compliance requirement of a federal program will not be prevented, or detected and corrected, on a timely basis. A significant deficiency in internal control over compliance is a deficiency, or a combination of deficiencies, in internal control over compliance to a federal program that is less severe than a material weakness in internal control over compliance requirement of a federal program that is less severe than a material weakness in internal control over compliance.

Our consideration of internal control over compliance was for the limited purpose described in the first paragraph and was not designed to identify all deficiencies in internal control over compliance that might be material weaknesses or significant deficiencies. We did not identify any deficiencies in internal control over compliance that we consider to be material weaknesses, as defined above. However, material weaknesses may exist that have not been identified.

The purpose of this report on internal control over compliance is solely to describe the scope of our testing of internal control over compliance and the results of our testing based on those requirements of OMB Circular A-133. Accordingly, this report is not suitable for any other purpose.

Dana & Cole+Company, LLP

Lincoln, Nebraska November 13, 2015

SOUTHEAST COMMUNITY COLLEGE AREA SCHEDULE OF FINDINGS AND QUESTIONED COSTS YEAR ENDED JUNE 30, 2015

SECTION I. SUMMARY OF AUDITORS' RESULTS

Financial Statements	
Type of auditors' report issued:	Unmodified
Internal control over financial reporting:	
Material weakness identified:	Yes <u>X_</u> No
Significant deficiencies identified that are not considered to be material weaknesses:	Yes <u>X_</u> None reported
Noncompliance matter to the financial statements disclosed:	<u>X</u> Yes <u>No</u>
Federal Awards	
Internal control over major programs:	
Material weakness identified:	Yes <u>X</u> No
Significant deficiencies identified that are not considered to be material weaknesses:	Yes <u>X_</u> None reported
Type of auditors' report issued on compliance for major programs:	Unmodified
Any audit findings disclosed that are required to be reported in accord- ance with section 510(a) of Circular A-133:	Yes _XNo
Identification of major programs:	
FPELL Federal Direct Loan Program Federal Supplemental Education Opportunity Grant	84.063 84.268 84.007
Federal Work-Study	84.033
Dollar threshold used to distinguish between type A and type B programs:	\$300,000
Auditee qualified as a low-risk auditee:	<u>X</u> Yes <u>No</u>

SOUTHEAST COMMUNITY COLLEGE AREA SCHEDULE OF FINDINGS AND QUESTIONED COSTS YEAR ENDED JUNE 30, 2015

SECTION II. FINANCIAL STATEMENT FINDING

2015-001 REQUIRED COLLATERALIZATION

<u>Criteria</u>

State law requires all funds in depositories to be fully insured or collateralized; and the District's policy is to require depositories to provide pledged securities to cover deposits in excess of FDIC limits.

<u>Condition</u>

As of June 30, 2015, the College had deposits in excess of insurance or collateralization in the amount of \$788,279.

<u>Cause</u>

Cash balances increased significantly during the year, and coverage was not updated in a timely manner.

Potential Effect

Custodial credit risk is the risk that in the event of a bank failure, the College's deposits may not be returned to it.

Recommendation

Management should monitor all bank balances and obtain proper collateralization.

Southeast Community College Area's Response

The College and the bank will review the balances and provide adequate collateralization.

SECTION III. FEDERAL AWARD FINDINGS AND QUESTIONED COSTS

None reported.

SOUTHEAST COMMUNITY COLLEGE AREA SUMMARY SCHEDULE OF PRIOR AUDIT FINDINGS YEAR ENDED JUNE 30, 2015

2014-001 SEGREGATION OF DUTIES

The College had deposits in excess of insurance or collateralization in the amount of \$48,719. We recommended that the College continue to monitor all bank balances and obtain proper collateralization. This is a continuing finding, as noted in the schedule of findings and responses as Item 2015-001, for the year ended June 30, 2015.